# **Arpool** Coral Specification Sheet





Ordering Information						
Model	Installation	Power	Color Temp.	Light Effect	Voltage	Options
AC	ТМ	L	27 30 40 RGBW AM	\$30 \$60 \$120 D30 D60 D120	12 24	C* C6 C9 C20

. C E (S)

# **UL STD 676** swimming pool rated CSA C22.2#89 swimming pool rated **IP68**

Ø100mm

(Ø3,93")

#### **LUMINARIE FEATURES**

# **Design and Application**

- Installation depth max. up to 5m (16')
- Max tile thickness 25mm (1")
- Trim flange overlap 10mm (0,4")
- DMX, DALI, 0-10V compatible (remote)
- Seaside walkways, bridges, coastal areas
- Small and medium pool
- Wall and stairs installation

#### Performance

- IK10, Tempered glass, crystal clear
- Operation allowed outside water
- Chlorine and saline environment
- Stainless Steel type 316L, marine grade
- Galvanic current protection (installation housing)
- Thermal fold back technology
- Lifetime TM-21 @85C L80(10K)=60500h
- Supplied with oil and water resistant 3m (10') feed cable as standard
- Operating temperature from -25°C (-13°F) to 40°C (104°F)\*-25°C (-13°F) in conditions without water
- CRI: > 85
- 3 Step MacAdam

# Safety

- Remote power supply
- Low voltage operation
- Recessed installation

#### Sustainabilty

■ Recyclable material

## **ORDERING INFORMATION**

### Application/Dimensions

■ TM - Ø100mm x H-103mm (Ø3,93" x H-4,1")

Power - delivered lumens

- L 9W, 2700K 4000K/AM, 90 lm
- H 9W, RGBW (W 4000K)

# Color Temperature

- 27 3000K
- 30 3000K
- 40 4000K
- RGBW (W 4000K)
- AM AMBER 589nM \*turtle friendly area

# **Light Effect - aperture**

- S30, 60, 120 Single Side 30°, 60°, 120°
- D30, 60, 120 Double Side 30°, 60°, 120°

- 12 12VDC fixture voltage
- 24 24VDC fixture voltage

- C standard feed cable 3m (10')
- C6 luminaire supplied with 6m (20') feed cable
- C9 luminaire supplied with 9m (30') feed cable
- C20 luminaire supplied with 20m (65') feed cable

### **Installation housing**

- AM382 (TM)\*underwater installation
- AM382S (TM) \*underwater installation
- AC60C \*exterior installation

## **POWER SUPPLIES**

List of proposed power supplies that are to be ordered separatelly. Please click link for list of available drivers

Click here for voltage drop and distances.

International: +385 52 255 324

H-103mm

(4,1")

info@filixlighting.com Europe/GmbH: info@filixlighting.com Europe MENA: info@filixlighting.com

North America: filixlighting-usa.com info@filixlighting.com

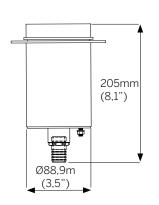
# **Arpool** Coral Dimensions



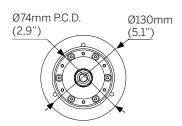
#### Note:

For details on specific depths, tiling thickness and other please refer to both Installation instructions for fixture and housing.

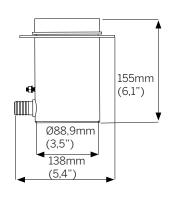
Installation housing - AM382 \*fits 1m (3") cable Back feed trim (TM)



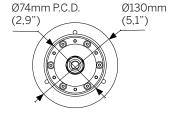




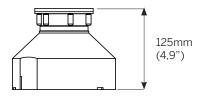
Installation housing - AM382S \*fits 1m (3") cable Side feed trim (TM)

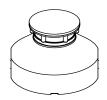


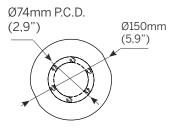




Installation housing - AC60C \*fits 1m (3") cable Inground exterior installation (TM)







International: +385 52 255 324

info@filixlighting.com

Europe/GmbH: info@filixlighting.com Europe MENA: info@filixlighting.com

North America: filixlighting-usa.com info@filixlighting.com

